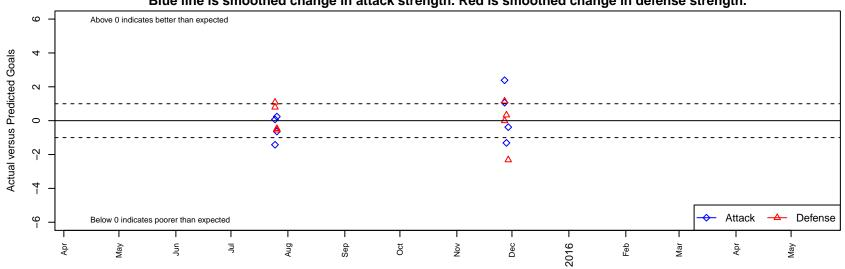
West Coast FC ECNL G00

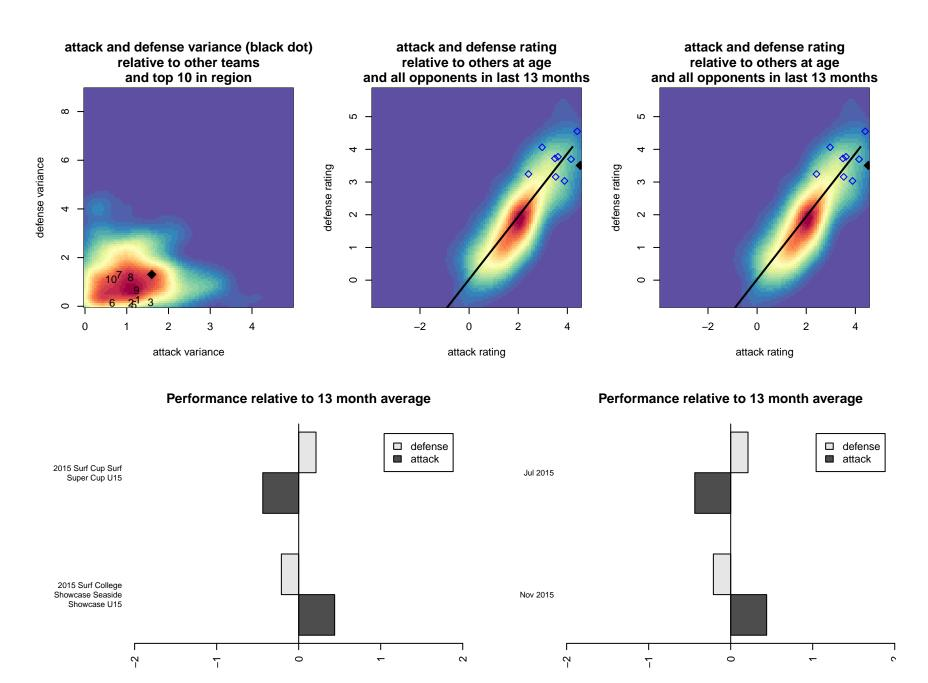
, CAS G00 total strength=1959 attack=92.6 defense=33.38 alt names used: WEST COAST FC ECNL (CAS) WEST COAST FC ECNL (CAS) Venues played: 2015 Surf Cup Surf Super Cup U15 2015 Surf College Showcase Seaside Showcas

West Coast FC ECNL G00

Dots are actual minus expected GF (blue circles) and GA (red triangles).

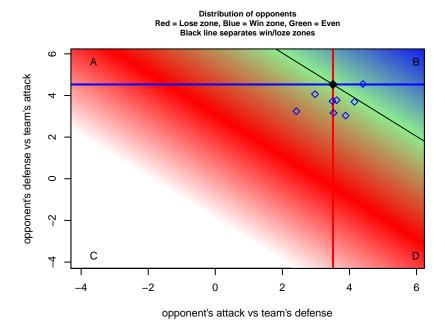
Blue line is smoothed change in attack strength. Red is smoothed change in defense strength.





average number of goals per game relative to expected

average number of goals per game relative to expected



olot. A=Neither has attack advantage, B=Opponent has both attack and defense advantage, C=Opponent has both attack and defense disadvantage, D=Both have

date	home		away		venue	pred.home	pred.away
2015–11–29	Davis Legacy 01 Red G00	4	West Coast FC ECNL G00	2	2015 Surf College Showcase Seaside Showc	1.68	2.38
2015–11–28	West Coast FC ECNL G00	2	Vancouver Whitecaps FC Elite Rex 2001G	0	2015 Surf College Showcase Seaside Showc	3.31	0.33
2015-11-27	West Coast FC ECNL G00	3	De Anza Force ECNL G00	0	2015 Surf College Showcase Seaside Showc	1.94	1.15
2015-11-27	Pride SC 01 Predators G00	1	West Coast FC ECNL G00	6	2015 Surf College Showcase Seaside Showc	0.99	3.61
2015-07-26	Real So Cal ECNL G00	1	West Coast FC ECNL G00	1	2015 Surf Cup Surf Super Cup U15	0.53	1.64
2015-07-26	San Diego Surf ECNL G00	3	West Coast FC ECNL G00	1	2015 Surf Cup Surf Super Cup U15	2.44	0.76
2015-07-25	West Coast FC ECNL G00	1	Crossfire Premier ECNL G00	0	2015 Surf Cup Surf Super Cup U15	2.42	0.79
2015-07-25	West Coast FC ECNL G00	4	MVLA ECNL G00	0	2015 Surf Cup Surf Super Cup U15	3.93	1.08